Biodynamic Chemistry 2

Given this is a story of universal order

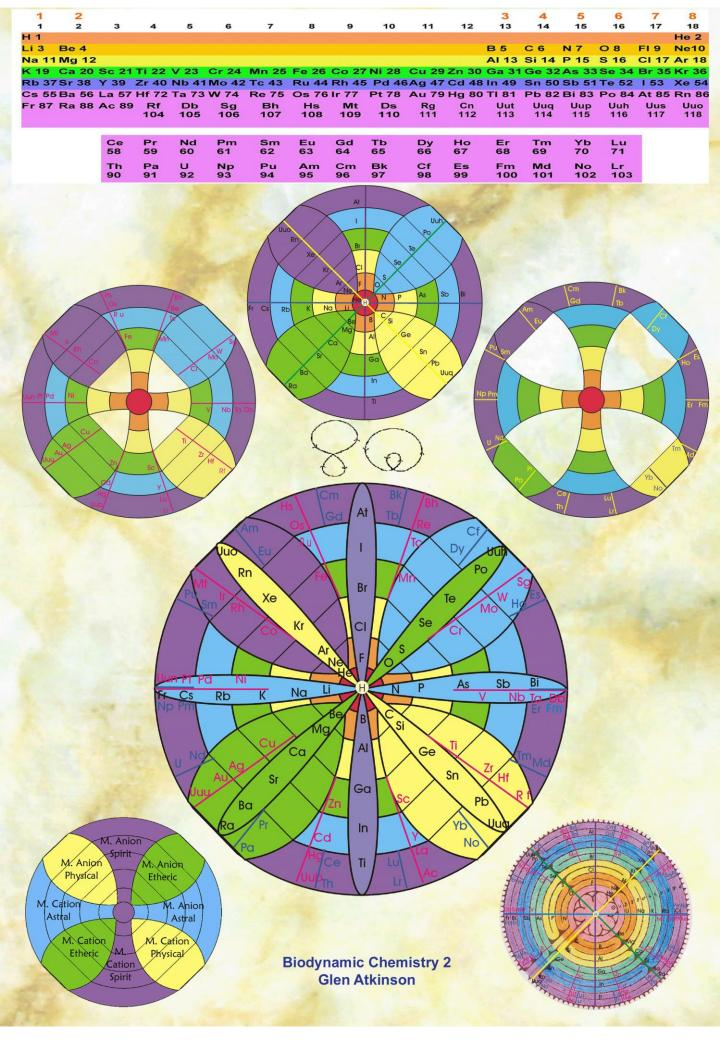
Chemistry, must be a manifestation of this order.

The three planes of chemical activity

The three groups of elements Majors, Transitions, Radioactive Elements on the three Layers

The Manifest layer

The Chartres Labyrinth



Biodynamic Chemistry


The chemical elements activity must be described by the energetic glossary

A further step similar to the ag course lemniscate is taken when we see RS story of chemistry based upon H,N,O,C

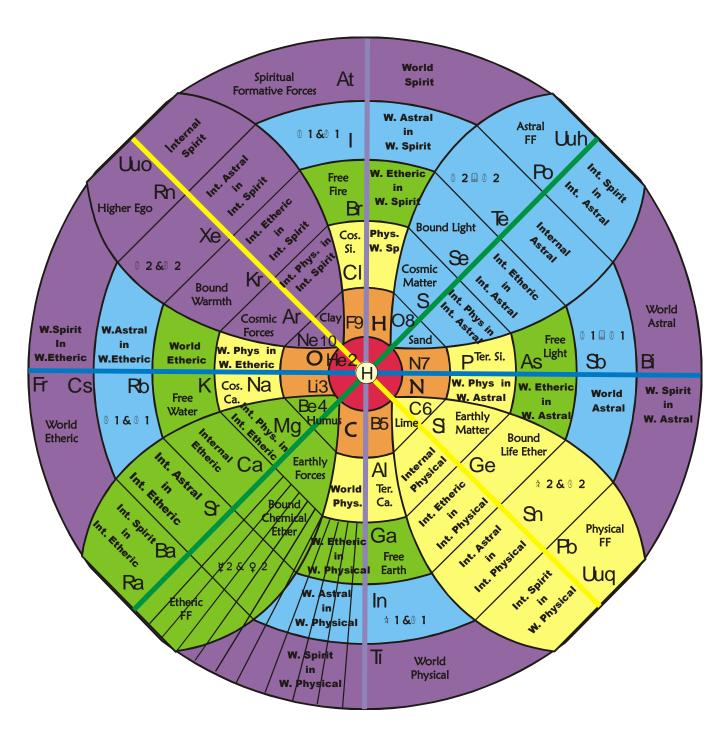
He describes a chemistry where the elements work into a more physical level of manifestation, through their roles as polarised charged particles. see the bottom left diagram

Look for the three levels of activity for each of the elements.

The Gyroscopic Periodic Table



All In One



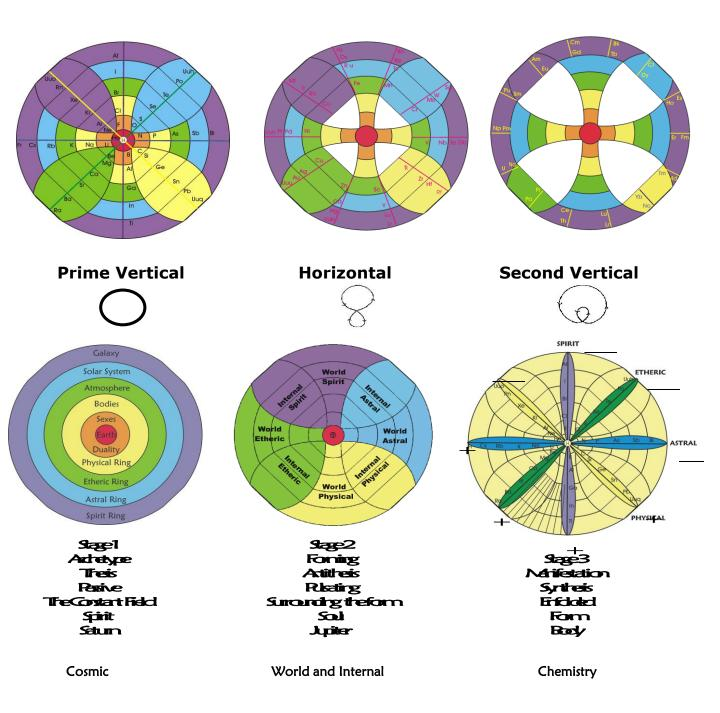
Agriculture Course

Spiritual Bodies Activity



Glenological Chemistry

Three Groups of Chemical Elements Working on Three Layers of Creation



Transition Elements

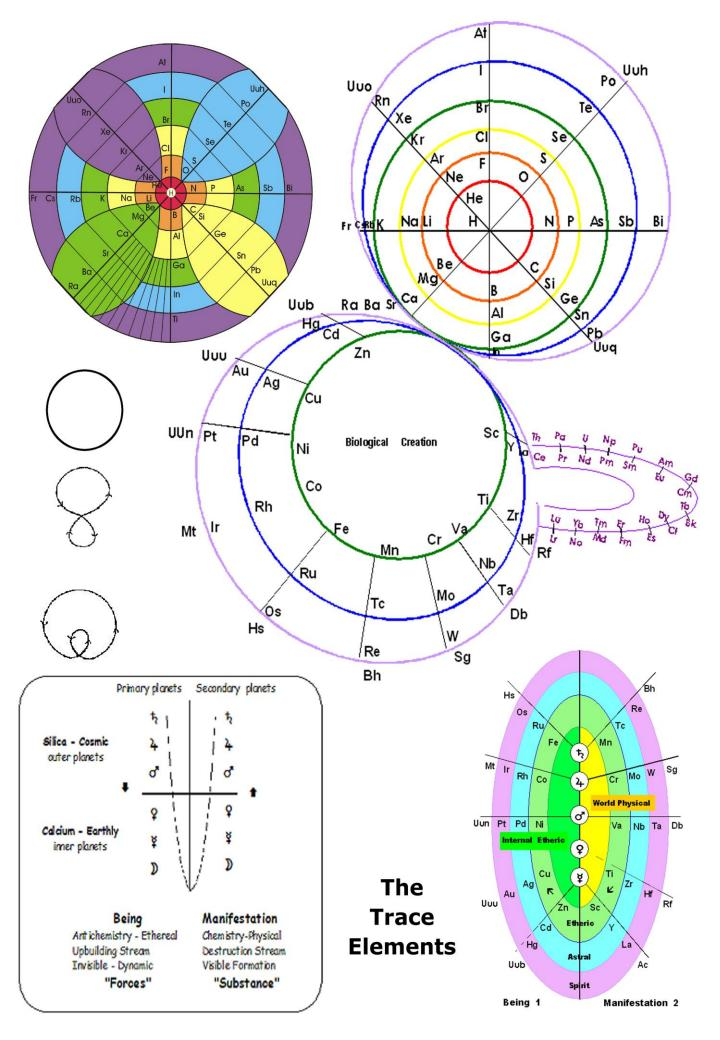
Look where the transition elements sit on the energetic gyroscope

> The transition elements are most active as catalysts of biological processes

Because we move closer to life we take a lemniscate twist

The elemental order is read K, Ca, Zn, Cu

Observe what happens to the elements in their sequence of hardness and melting points.



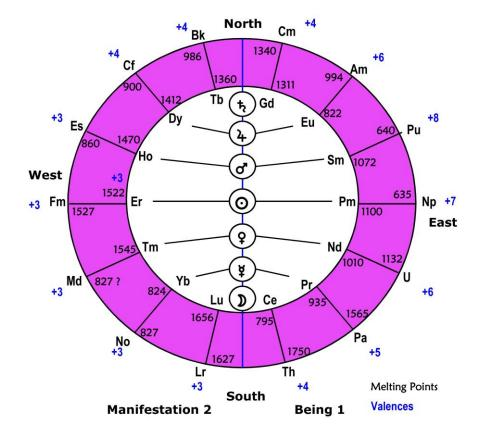
The previous diagrams have been orientated for the northern hemisphere, facing south to the ecliptic . A zenith orientation and East is on the left hand side

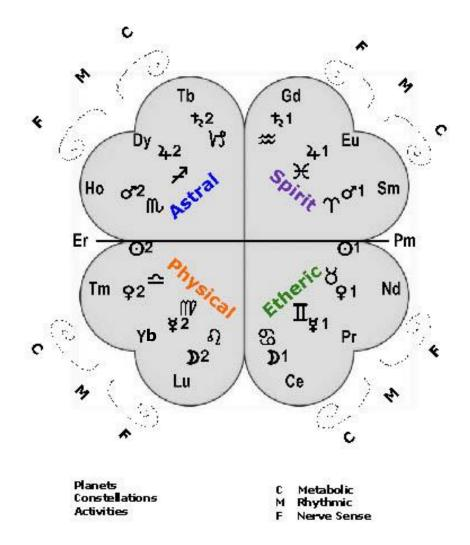
> Chemistry is electro magnetic and orientates off magnetic north. East is on the right hand.

The Lanthanides

& Actinides

Magnetic North





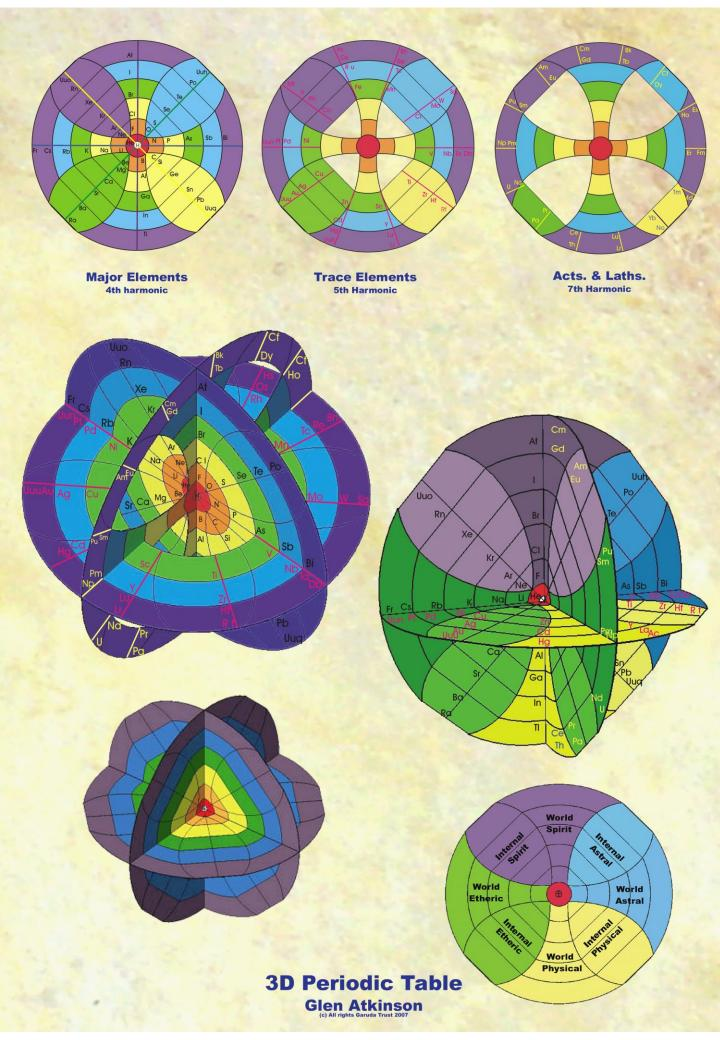
3d Rings Periodic Table

The three groups of chemical elements are each on one axis planea of the 3d gyroscope

The rings show the Cosmic activities

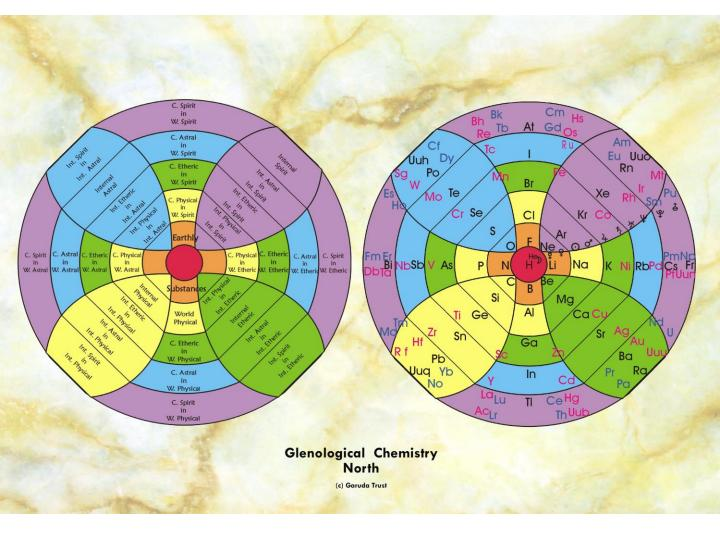
3d Arms Periodic Table

Stage two 3d activities



Glenological Chemistry

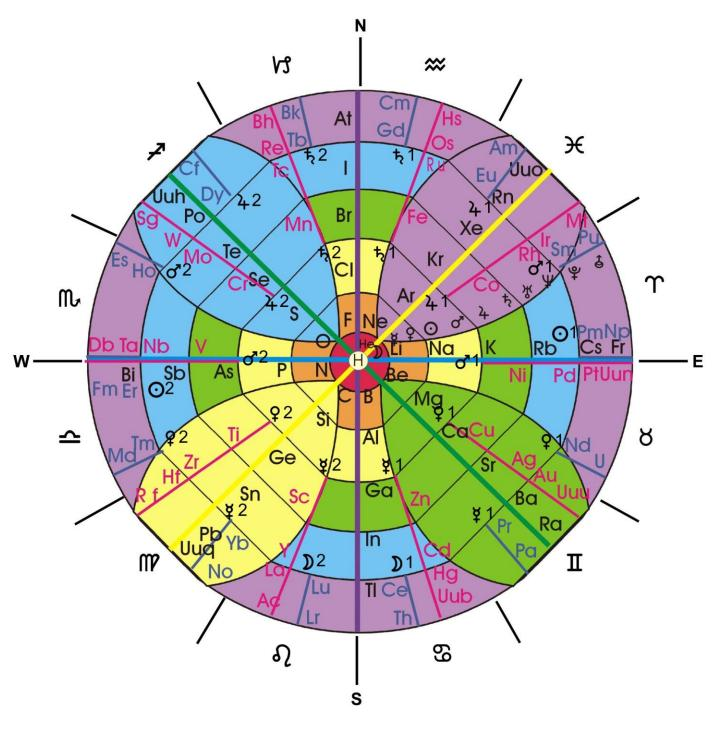
Look



Planets and Elements

Lievegoed and the constellations can be cross referenced onto the gyroscope.

Observe how the elements are manifesting the planetary and constellational activities.



Glenological Chemistry, Planets and Signs Magnetic North Orientation

Metallic states

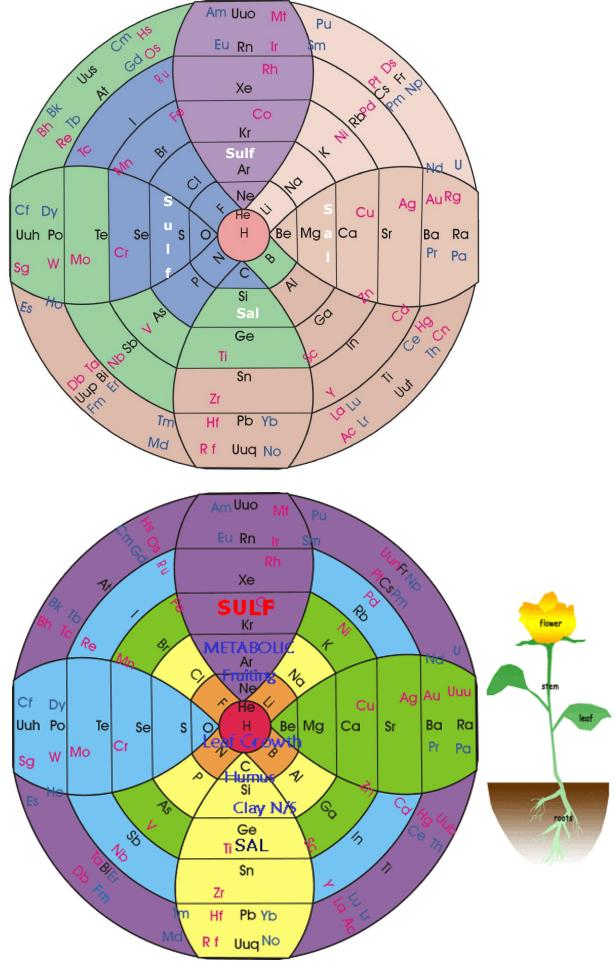
If we are to look in greater depth into the energetic organisation of manifest bodies we need to orientate the gyroscope upon the internal physical arm, rather than the world physical arm

> This places Carbon **C** as the base of physical manifestation

The metallic states show a polarisation of the elements

3 Fold Plant

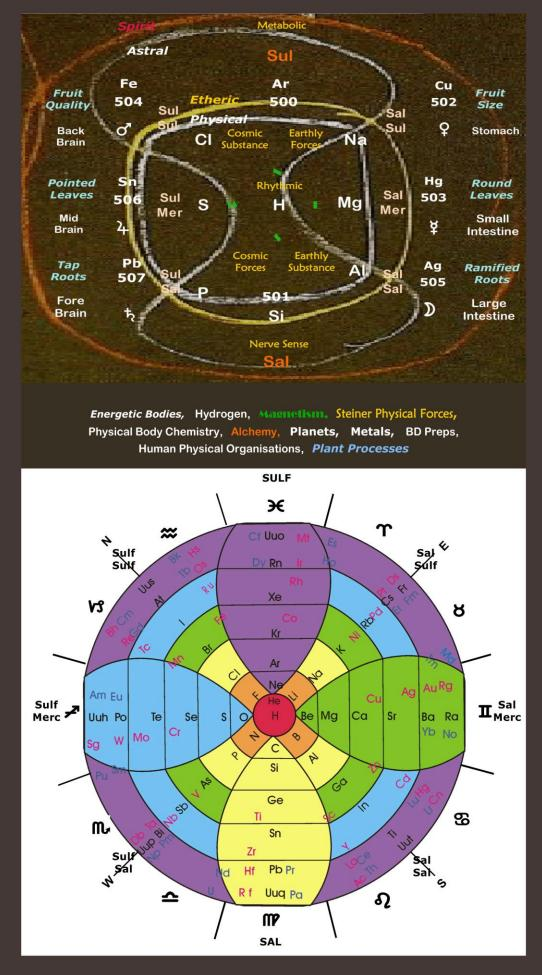
within the Periodic Tables organisation



Glenological Rosetta Stone

The order of the elements that arises from the internal physical body orientation conforms to Dr Steiners stories within the medical and agricultural lectures

Observe what this means for how the elements work.



Glenological 'Rosetta Stone' © Glen Atkinson 2014

The Most Manifest

Gyroscopic Periodic Table

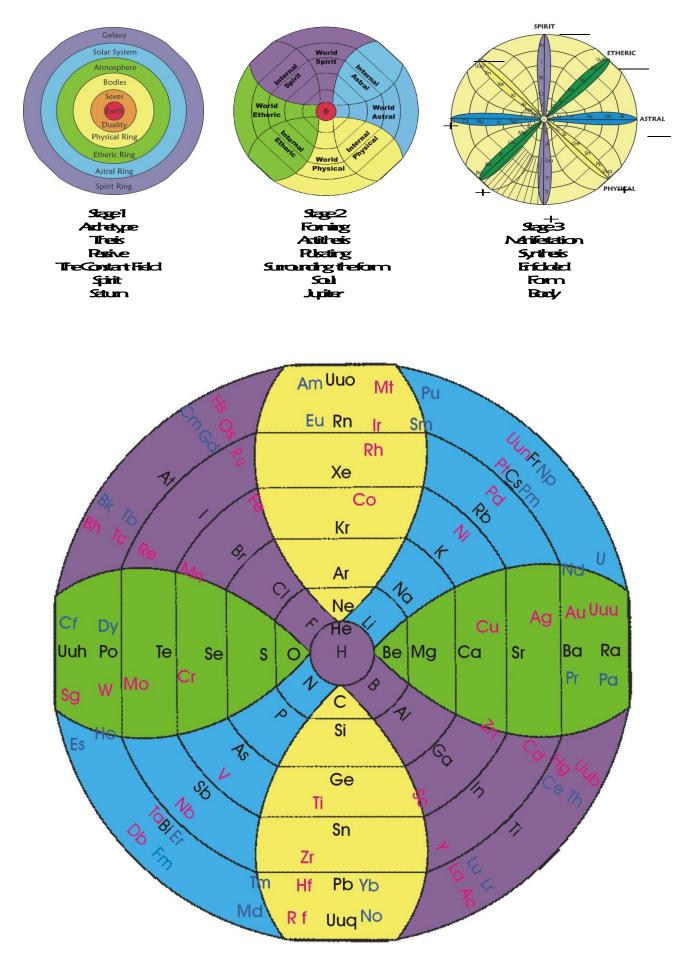
focused upon the

Internal Physical Arm

on the background of

Magnetic North

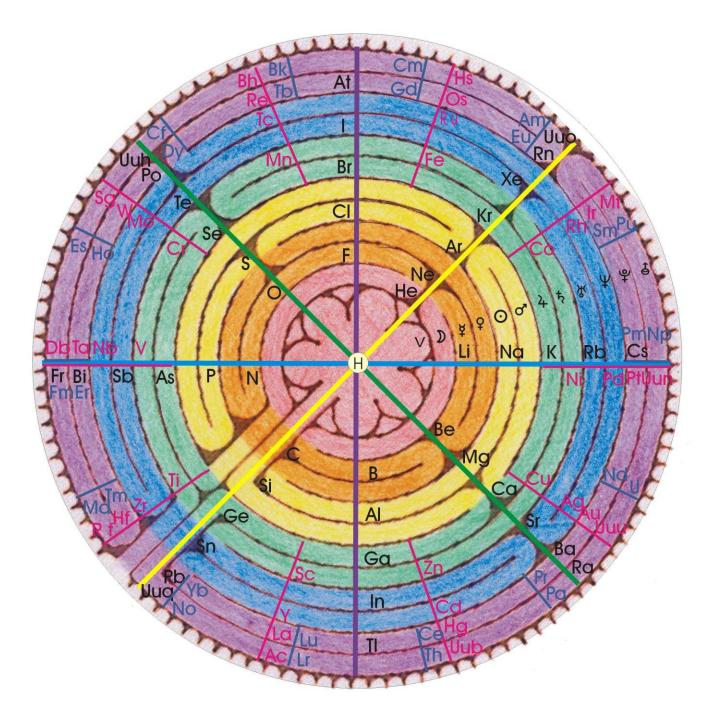
Manifest Layer Organisation



Chartres Labyrinth

Chartres is aligned along the NE SW axis , not the usual E W axis of most cathedrals

So the labyrinth has a SW opening



Chartres Labryinth – Periodic Table

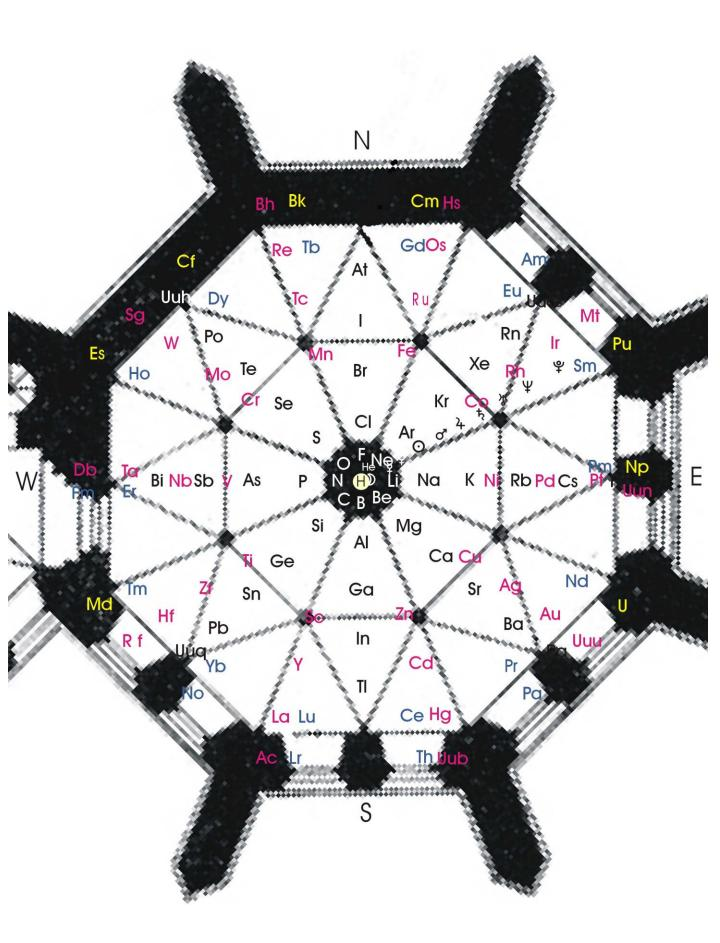
Wells Cathedral

Chapter House

Built by the Knights Templar in 1300 AD

who were Tried and Sentenced to Death in this building in 1313 AD

This whole artwork is dedicated to the message they wish to convey and encourage us to use.

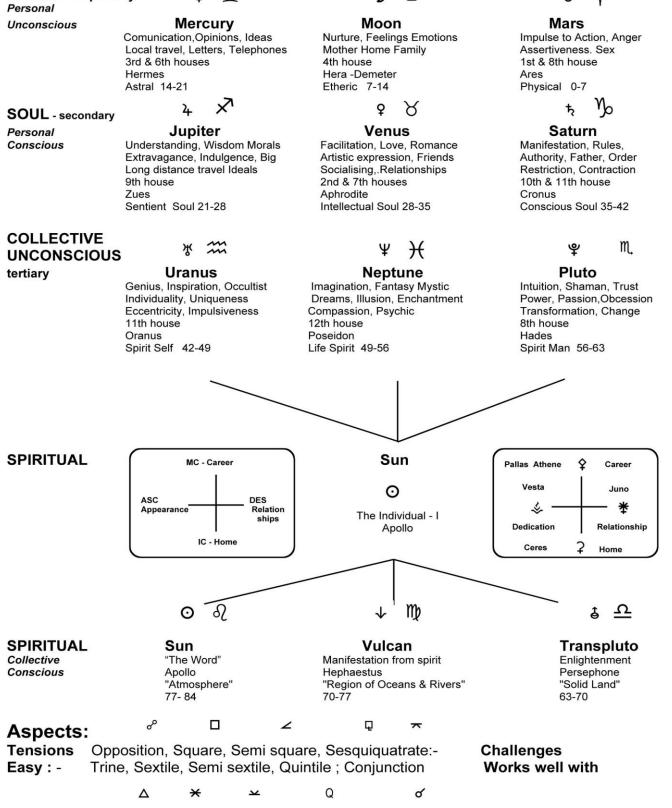


The Planets

3 x 4

3 Modes of Action

4 States of Psychology



12 FOLD PLANETS

THINKING

¥

Π

PHYSICAL-primary

FEELING

D

5

WILLING

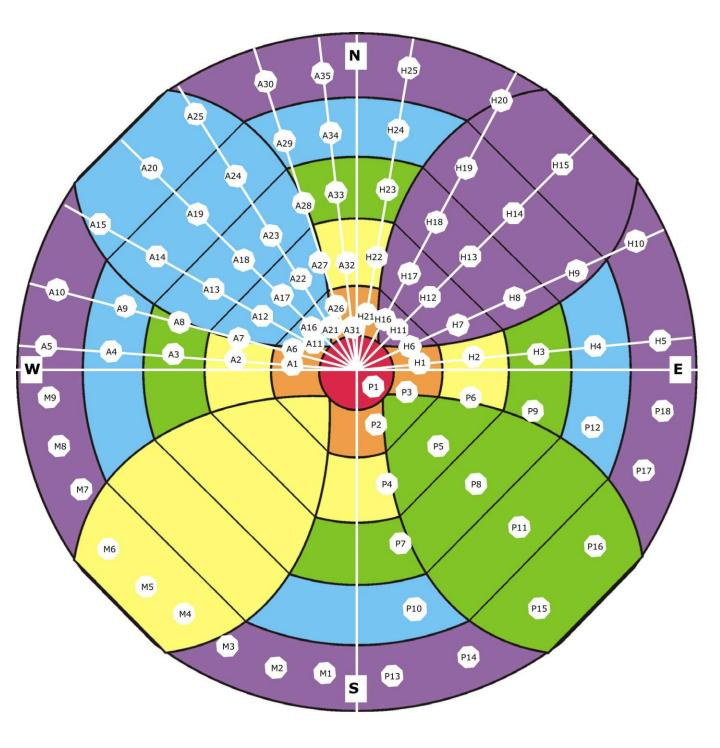
ď

Use a word from each planet, make a sentence, play with it with your imagination then make another one.

Glen's Medicine Wheel

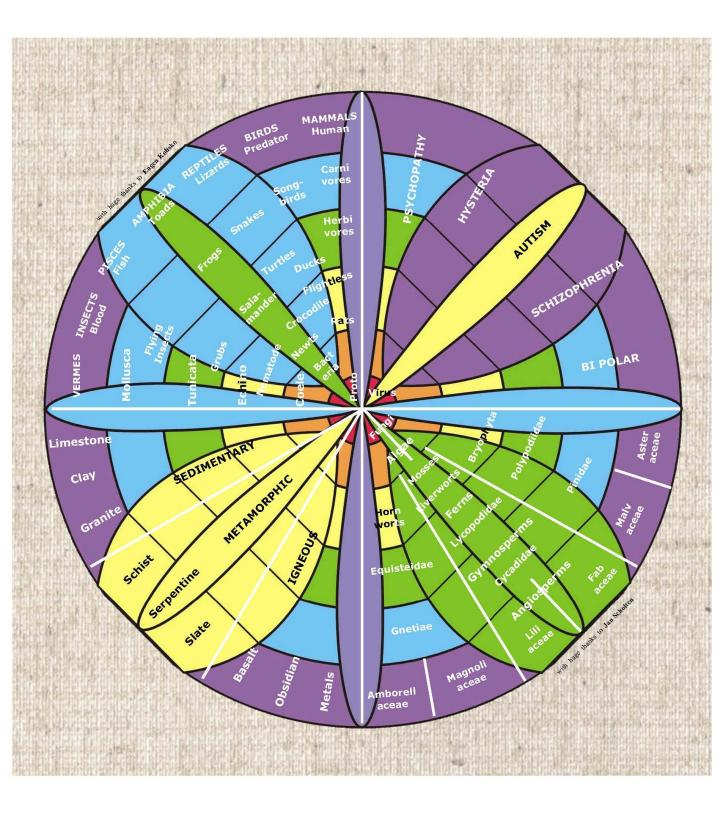
Orientate the picture to Magnetic North. A bottle of water can be placed on any spot to accumulate the energy of that spot. This can be sprayed over the area of the `pest', or taken as a remedy.

ANIMAL		ним	HUMAN		ш	
A1	Coelenterata	lenterata Bi Polar		PLANT Fungi		
A2	Echinodermata	H1		P1		
A3	Tunicata	H2		Algae		
A4	Mollusca	Н3		P2		
A5 Vermes		H4	H4			
Insects		H5	Н5		P3 Mosses	
A6	Bacteria	Schiz	ophrenia	P4	Hornworts	
A7	Nematodes	H6		P5	Liverworts	
A8	Grubs	H7		P6	Bryophyta	
A9	Flying	H8		Ferns		
A10	Blood	Н9		P2	s Equiseteidae	
Pisces	5	H10		P8	Lycopodiae	
A11		Autis	m	Р0 Р9	Polypodidae	
A12		H11				
A13		H12	Alienation	P10	nosperms Gnetiae	
A14		H13				
A15		H14		P11 P12	Cycadidae Pinidae	
Amphibia		H15	Catatonic			
A16			Hysteria		osperms Amborellaceae	
A17	Newts	H16		P13		
A18	Salamander	H17		P14	Magnoliaceae	
A19	Frogs	H18		P15	Liliaceae	
A20	Toads	H19		P16	Fabaceae	
Reptiles		H20		P17 P18	Malcaceae	
A21			Psychopathy		Asteraceae	
A22	Crocodiles	H21				
A23	Turtles	H22	Egotist			
A24	Snakes	H23	Narcisist	MINE		
	Lizards	H24		M1	Metals	
Birds		H25	Psychopath	M2	Obsidian	
A26		1120	i sychopath	M3	Basalt	
A27	Flightless			M4	Slate	
A28	Ducks	Tł	is picture and these	M5	Serpentine	
A29	Song		sociations are still a	M6	Schist	
A30	Predator	us	`conjecture'.	M7 M8	Granite	
Mammals		So f	So far so good, but there is		Clay	
A31 Marsupials			still a ways to go to 'prove'		Limestone	
A31	Rodents	all the placements, so play				
A32	Herbivores		und and let me know			
A34	Carnivores		what works for you.			
A34 A35	Humans		garuda@xtra.co.nz			
A33	Tullialis		gai uua@xti a.tU.iiz		60	



Glens Medicine Wheel

© The Garuda Trust 2019



The Circle of Everything

Glen Atkinson

© 27.5.2019